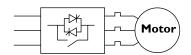






AuCom's CSX soft starters provide greater control over the starting and stopping of three phase motors. There are two product ranges: the CSX for a simple soft start control device, or the CSXi for an advanced soft start system complete with motor protection.

The CSX range is a Timed Voltage Ramp system that provides soft start and soft stop functionality in a very compact frame.





The AuCom CSX-030 soft starter

THE CSX IS A COMPACT AND COST EFFECTIVE SOFT STARTER SOLUTION.

SIMPLE OPERATION AND A BUILT-IN BYPASS FUNCTION MAKE THE CSX

SERIES A PLEASURE TO USE WITH MANY BENEFITS IN A TIDY PACKAGE.

#### **COMPACT DESIGN**

The CSX soft starter is a compact unit suitable for mounting in a switchboard or Motor Control Centre without the need for an external bypass contactor. At only 165 mm deep it is easy to mount in shallow switchboards.

For motors up to 60 A, soft starters can be mounted on a DIN-rail. Or the CSX may be mounted in a bank horizontally to use less space, often critical in certain switchboards.

#### **SIMPLE TO USE**

CSX series soft starters are easy to use with as only three adjustments to be made to get started:

- initial start time
- start ramp time
- soft stop ramp time

Adjustments are made using simple rotary switches. The CSXi soft starters allow more control over starts and stops with several adjustment controls.

#### **BUILT-IN BYPASS FUNCTION**

CSX soft starters are equipped with integrated bypass function. The internal bypass function allow CSX starters to be easily installed into switchboards or motor control cubicles without need for extra ventilation or external bypass contactors.

Makes installation simple, reduces ventilation requirements and overall installation cost.

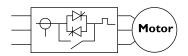


# Soft Starter

The CSXi range is a Constant Current system with current measurement and control.

It provides a range of motor protection functions in addition to soft start and soft stop. Protections include motor overload, phase loss and excess start time.

The CSXi also features a programmable relay.



Contact your local distributor to learn how a CSX soft starter can benefit you today.



The AuCom CSXi-030 soft starter

#### **PROTECTION**

The CSXi has built-in thermal model motor overload protection. The motor current is continuously monitored and the expected temperature is calculated based on this monitored current.

The user sets the Motor Trip Class, and will trip when the calculated motor temperature reaches 105%.

An external motor protection device is not required when using a CSXi soft starter.





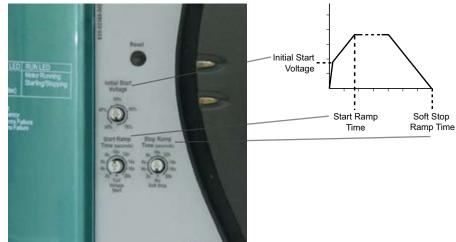
## **EASY TO OPERATE**

Three adjustments can be made on the CSX soft starter:

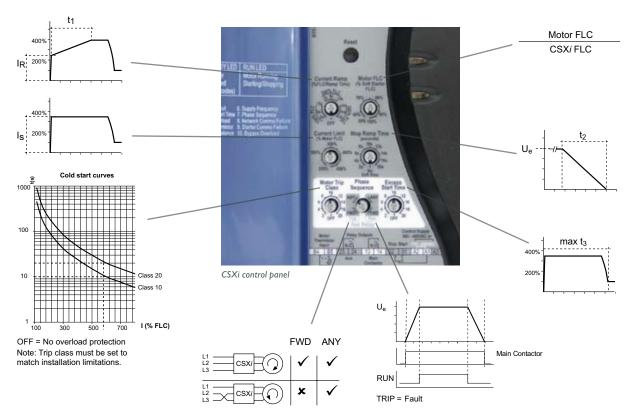
- Initial Start Voltage
- Start Ramp Time
- Soft Stop Ramp Time

The CSXi has several adjustments for more control:

- Motor FLC
- Current limit
- Current ramp
- Stop time
- Motor trip class
- Phase sequence
- Excess start time
- Auxiliary relay selection



CSX control panel





# **EQUI-VEC: BALANCED VECTOR CON-**



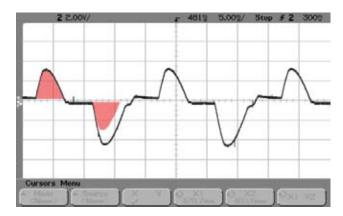
#### **BALANCED VECTOR CONTROL**

In the past soft starters using two phase control caused extra heating in the motor and required higher starting currents because the output waveform was not symmetrical.

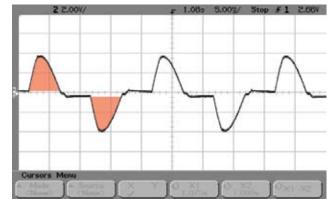
CSX soft starters control only two phases, but include Equi-Vec™ balanced vector control technology. Equi-Vec™ balances the output waveform to make it symmetrical. By balancing the waveform the CSX provides 3 phase like performance with compact soft starter technology.

This eliminates previous limitations of two phase controllers such as:

- Limited starts per hour
- Limited to light loads only
- Limited to motor < 55 kW



Typical 2-Phase control waveform



Equi-vec waveform

## TRIP MESSAGES

The CSX series allows for fast diagnosis of a trip via two LEDs on the front of the unit. LEDs will flash to indicate the trip. (Note: some trip messages available only on the CSXi or with an optional accessory).

Indicator	Description
0	No control power
•	Ready
- <b>)</b> ∳-	Tripped

Flash Code	Description
- <b>)</b> (- x l	Power circuit
- <b>Q</b> - x 2	Excess Start Time
- <b>Ò</b> - × 3	Motor Overload
- <b>⋈</b> -×4	Motor Thermistor
- <b>⋈</b> - × 5	Current Imbalance
- <b>0</b> - × 6	Supply Frequency
- <b>0</b> -×7	Phase Rotation
- <b>Q</b> -×8	Network Communication Failure
- <b>0</b> - × 9	Starter Communication Failure
- <b>M</b> -×10	Bypass Overload

<sup>\*</sup> Protection feature standard





## **FEATURES**



	CSX	CSXi				
STARTING FUNCTIONS						
Timed Voltage Ramp	✓					
Current Limit		✓				
Current Ramp		✓				
STOPPING						
Coast To Stop	✓	✓				
Soft Stop	✓	✓				
PROTECTION						
Motor Overload		✓				
Phase Loss		✓				
Excess Start Time		✓				
Phase Sequence		✓				
Current Imbalance		✓				
Motor Thermistor		✓				
Power Circuit Fault	✓	✓				
Supply Frequency	✓	✓				
Instantaneous Overcurrent		✓				
Bypass Overload		✓				
Communications Failure	✓	✓				

	CSX	CSXi			
INTERFACE					
Fixed Relay Output (Main Contactor Relay)	✓	✓			
Programmable Relay (Trip or Run)		✓			
Run Relay Output	✓				
ACCESSORIES (OPTIONAL)					
Remote Operator	✓	✓			
Modbus Interface	✓	✓			
Profibus Interface	✓	✓			
DeviceNet Interface	✓	✓			
PC Software	✓	✓			
Pump Application Module	✓	✓			



## **SPECIFICATIONS**

#### **SPECIFICATIONS**

#### **G**eneral

#### Supply

Inputs

Motor Thermistor (B4, B5) (CSXi only).....

#### **Relay Outputs**

#### **Environmental**

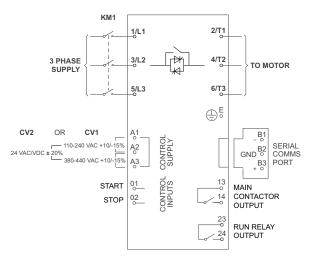




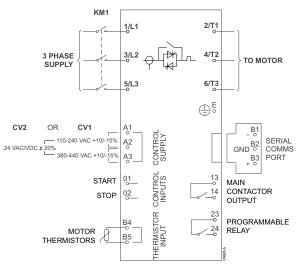








CSX electrical schematic



CSXi electrical schematic



# THE COMPLETE RANGE





#### **CSX AND CSXI CURRENT RATINGS**

Model	AC53b 4-6:354	1 < 1000 metres	AC53b 4-20:340 < 1000 metres		
	40 °C	50 °C	40 °C	50 °C	
CSX-007	18 A	17 A	17 A	15 A	
CSX-015	34 A	32 A	30 A	28 A	
CSX-018	42 A	40 A	36 A	33 A	
CSX-022	48 A	44 A	40 A	36 A	
CSX-030	60 A	55 A	49 A	45 A	
M. J.I	AC53b 4-6:594	4 < 1000 metres	AC53b 4-20:580 <1000 metres		
Model	40 °C	50 °C	40 °C	50 °C	
CSX-037	75 A	68 A	65 A	59 A	
CSX-045	85 A	78 A	73 A	67 A	
CSX-055	100 A	100 A	96 A	87 A	
CSX-075	140 A	133 A	120 A	IIO A	
CSX-090	170 A	157 A	142 A	130 A	

AuCom ratings are detailed using the AC53b utilisation code specified by IEC60947-4-2.



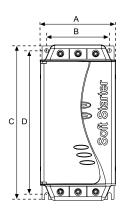
Start current rating (Amps)

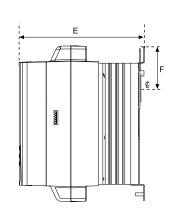


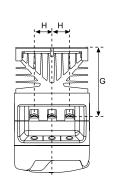
# INSTALLATION

#### **DIMENSIONS AND WEIGHTS**

The design of the CSX allows for multiple units to be mounted side by side, or in a bank of starters due to the flexibility in cabling options. Convection cooled starters further reduce the overall size of your soft starter.







	Α	В	С	D	E	F	G	Н	WEIGHT kg	(lbs)
MODEL	mm (inches)	CSX	CSXi							
CSX-007	98	82	203	188	165	55	90.5	23	2.2	2.4
CSX-015	(3.86)	(3.23)	(7.99)	(7.40)	(6.50)	2.17)	3.56)	(0.9)	(4.85)	(5.29)
CSX-018	1									
CSX-022										
CSX-030										
CSX-037	145	124	215	196	193	-	110.5	37	4.0	4.3
CSX-045	(5.71)	(4.88)	(8.46)	(7.71)	(7.60)		(4.35)	(1.46)	(8.82)	(9.48)
CSX-055										
CSX-075	202	160	240	204	214	-	114.5	51	6.1	6.8
CSX-090	(7.95)	(6.30)	(9.45)	(8.03)	(8.43)		(4.50)	(2.0)	(13.45)	(14.99)
CSX-110										





## **ACCESSORIES/OPTIONAL FEATURES**

#### **REMOTE OPERATOR**



The remote operator controls and monitors motor performance via a communication module including:

- Operational control (start, stop, reset)
- Status monitoring (start, run and trip)
- Performance monitoring (motor current and temperature
- Trip Code display
- 4-20 mA analog output

#### **COMMUNICATION MODULES**



The CSX series supports network communication using either Profibus, DeviceNet or Modbus RTU protocols, via an easy-to-install communication interface.

#### **PC SOFTWARE**

Using AuCom's own WinMaster software you can control and monitor your soft starter from your desktop computer.

#### **FINGER GUARD KIT**

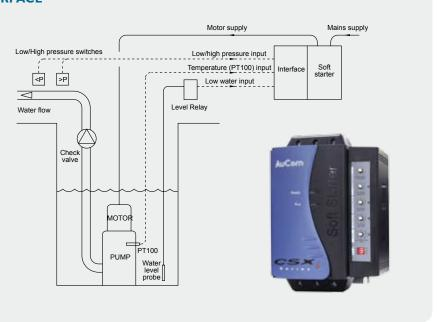


Finger guards fit over the soft start terminals to prevent accidental contact with live terminals. Finger guards provide IP00 protection when used with cable of diameter 22 mm or greater.

#### **PUMPING APPLICATION INTERFACE**

Simply plug the interface onto the CSX for three digital inputs: low pressure (allows pump priming and detection of broken pipes), high pressure (protects against blocked pipes), low water level (protects against dry pumping), and one PTI00 sensing input (monitors pump temperature) to monitor system conditions and trip the soft starter if an unwanted condition occurs.

It also replaces external timers, relays or temperature monitoring devices.





#### THE SOFT START SPECIALISTS

AuCom is totally focused on soft starters, with a range of industry leading products utilising the latest technology. Plus, our experts are the go-to guys for everything soft start, as they don't just sell soft starters but share valuable information with customers through good relationships. Whether you are involved in pumping, forestry, petrochemical, mining or the marine industry, we'll work with you to find a solution.

And why are we so good?

Because all we do is soft start.





Shaded areas indicate the growing network of over 30 AuCom distributors worldwide. A complete list of distributors is available at **www.aucom.com** 

### OTHER AUCOM PRODUCTS

AuCom offers a complete range of soft starters, with a solution for your soft starting requirement. Whether you need a simple product for starting only, or a comprehensive solution for your motor control and protection needs, you can trust AuCom to offer a product to match.

	Soft Start	Motor Protection	Advanced Interface	Internal Bypass	Power Range	Voltage Range
CSX					≤ 200 A	≤ 575 VAC
CSXi					≤ 200 A	≤ 575 VAC
IMS2	•	•	•		≤ 2361 A	≤ 690 VAC
EMX3					≤ 2400 A	≤ 690 VAC
MVS			•		≤ 390 A *	≤ 13.8 kV

<sup>\*</sup> Ratings higher than 390 A available on request.

#### **IMS2 DIGITAL SOFT STARTER**



A comprehensive motor management system providing selectable soft start and soft stop control, advanced motor/load protection systems and extensive control & interface features.

#### **EMX3 ADVANCED SOFT STARTER**



A complete motor management system providing constant current, and current ramp as well as the new XLR-8, Adaptive Acceleration Control, available only from AuCom.

#### **MVS MEDIUM VOLTAGE SOFT STARTER**



An advanced motor management system for medium voltage motors. MVS soft starters provide a full range of soft start control, motor/load protection and other features.

For more information on AuCom products, contact your local distributor:



AuCom Electronics Ltd
123 Wrights Roac
PO Box 80208
Christchurch 8440
New Zealanc
T +64 3 338 8280
F +64 3 338 8104
alessupport@aucom.com

© 2007 Aucom Electronics. As AuCom is continuously improving its products it reserves the right to modify or change the specification of its products at any time without notice. The text, diagrams, images and any other literary or artistic works appearing in this brochure are protected by copyright. Users may copy some of the material for their personal reference but may not copy or use material for any other purpose without the prior consent of AuCom Electronics Ltd. AuCom endeavours to ensure that the information contained in this brochure including images is correct but does not accept any liability for error, omission or differences with the finished product.